All Home Types Single Family Townhouse Condo/Coop

Local Market Insight

Roswell, GA



Presented by **Donika Parker Maximum One Greater Atl. REALTORS** Email: donika@homesbydonika.com Work Phone: 770-919-8825 Mobile Phone: 404-519-5017 Web: www.homesbydonika.com

Roswell, GA

New Listings			218
from	-4.8% May 2020: 229	from Ju	23.5% un 2019: 85
YTD	2020 1,300	2019 1,623	+/- -19.9%
5-year Jun average: 252			

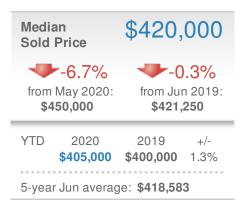


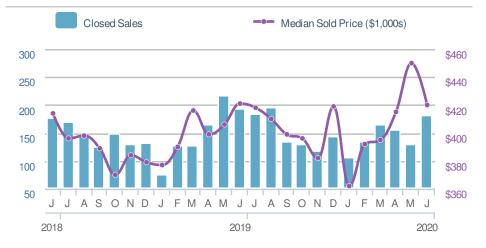
Presented by **Donika Parker**

Maximum One Greater Atl. REALTORS

Email: donika@homesbydonika.com Work Phone: 770-919-8825 Mobile Phone: 404-519-5017 Web: www.homesbydonika.com

New F	New Pendings		218
10.7% from May 2020: 197).5% un 2019: 99
YTD 2020 1,000		2019 1,025	+/- -2.4%
5-year Jun average: 193			





Active	Active Listings		389
389 Min			Max
389	5-y	488 ear Jun avera	564
May 2 45 2		Jun 2019 564	

Median Days to C	Contract	21
Min	A	21
Min	16	Max
12	5-year Jun average	21
May 2020	Jun 2019	YTD
25	12	24



1



Roswell, GA - Single Family

New Listings 183 <₽>0.0% -23.8% from May 2020: from Jun 2019: 183 240 YTD 2020 2019 +/-1,032 1,329 -22.3% 5-year Jun average: 210

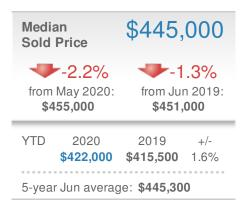


Presented by **Donika Parker**

Maximum One Greater Atl. REALTORS

Email: donika@homesbydonika.com Work Phone: 770-919-8825 Mobile Phone: 404-519-5017 Web: www.homesbydonika.com

New Pendings			178
	15.6% May 2020: 154	from Ju	3.5% un 2019: 64
YTD 2020 803		2019 815	+/- -1.5%
5-year Jun average: 157			







Median Days to Contract			19
			19
Min 12	5-)	16 year Jun averaç	Max 19 Je
May 20	20	Jun 2019	YTD

12

21

22



Data Source: CoreLogic. Statistics calculated June 25, 2023.



Roswell, GA - Townhouse

New Listings 20 ❤-37.5% **-48.7%** from May 2020: from Jun 2019: 32 39 2019 YTD 2020 +/-206 227 -9.3% 5-year Jun average: 31



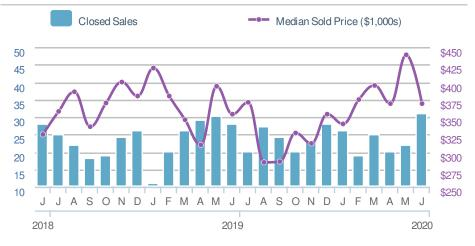
Presented by **Donika Parker**

Maximum One Greater Atl. REALTORS

Email: donika@homesbydonika.com Work Phone: 770-919-8825 Mobile Phone: 404-519-5017 Web: www.homesbydonika.com

New F	New Pendings		26
	- 13.3% May 2020: 30	from Ju	7.1% un 2019: 8
YTD 2020 145		2019 150	+/- -3.3%
5-year Jun average: 26			







Median Days to	60	
		60
Min 19	36 5-year Jun average	Max 60
May 202	0 Jun 2019	YTD

19

37

58

Avg Sold t OLP Ratio	o (95.8%
95.8%		
Min	<u>∧</u> 98.0	Max
95.8% 5-y	year Jun avera	99.3%
May 2020 98.5%	Jun 2019 99.3%	YTD 96.7%



Roswell, GA - Condo/Coop





Presented by Donika Parker

Maximum One Greater Atl. REALTORS

Email: donika@homesbydonika.com Work Phone: 770-919-8825 Mobile Phone: 404-519-5017 Web: www.homesbydonika.com

New Pendings			14
	7.7% May 2020: 13		00.0% un 2019: 7
YTD	2020 52	2019 60	+/- -13.3%
5-year Jun average: 10			

Medi Sold	an Price	\$160,500	
+-15.5%		+15.3%	
from May 2020:		from Jun 2019:	
\$190,000		\$189,500	
YTD 2020		2019 +/-	
\$190,000		\$233,750 -18.7%	
5-year Jun average: \$167,333			





Median Days to Co	ontract	12
		12
Min 4 5-	8 year Jun avera	Max 12 ge
May 0000	hur 0010	VTD

May 2020	Jun 2019	YTD
31	8	20



