All Home Types Single Family Townhouse Condo/Coop

Local Market Insight

Lawrenceville, GA



Presented by **Donika Parker Maximum One Greater Atl. REALTORS** Email: donika@homesbydonika.com Work Phone: 770-919-8825 Mobile Phone: 404-519-5017 Web: www.homesbydonika.com

Lawrenceville, GA

New Listings 438 **-**9.0% **-5.0%** from May 2020: from Jun 2019: 402 461 YTD 2020 2019 +/-2,282 2,635 -13.4% 5-year Jun average: 475



346 from Jun 2019: -9.3%

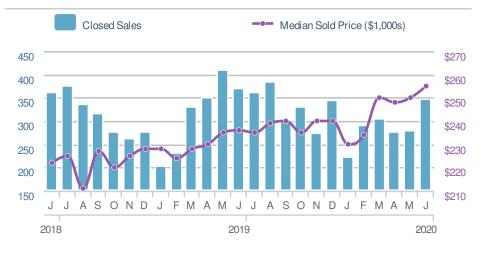
Presented by **Donika Parker**

Maximum One Greater Atl. REALTORS

Email: donika@homesbydonika.com Work Phone: 770-919-8825 Mobile Phone: 404-519-5017 Web: www.homesbydonika.com

New F	Pendings		427
from	19.3% May 2020: 358		4.9% un 2019: 12
YTD	2020 1,957	2019 2,075	+/- -5.7%
5-year	Jun average	e: 372	





Active	Listings		500
500		_	
Min 500	5-year Jun	639	Max 718
May 20	-		

Median Days to C	19	
Min	▲	19
10	13	Max
5	-year Jun averaç	19
May 2020	Jun 2019	YTD
18	11	21





Lawrenceville, GA - Single Family

New Listings 385 **~**7.5% **-4**.7% from May 2020: from Jun 2019: 358 404 YTD 2019 2020 +/-2,021 2,340 -13.6% 5-year Jun average: 409



307 ►-4.7% from Jun 2019: -9.3%

Presented by **Donika Parker**

Maximum One Greater Atl. REALTORS

Email: donika@homesbydonika.com Work Phone: 770-919-8825 Mobile Phone: 404-519-5017 Web: www.homesbydonika.com

New Pendings			381
from	20.2% May 2020: 317		2.8% In 2019: 37
YTD	2020 1,738	2019 1,819	+/- -4.5%
5-year Jun average: 323			

Medi Sold	an Price	\$260,	000
2.0% from May 2020: \$255,000		6.1% from Jun 2019: \$245,000	
YTD 2020 2019 +/- \$250,000 \$235,000 6.4%		.,	
5-year Jun average: \$244,800			





Median Days to C	18	
Min 10	▲ 13	18 Max 18
	-year Jun avera	
May 2020	Jun 2019	YTD

11

21

20

Avg Sold OLP Ratio	to (98.1%
98.1% Min 98.1% 5		98.3%
May 2020 98.5%	Jun 2019 98.2%	YTD 97.7%



Lawrenceville, GA - Townhouse

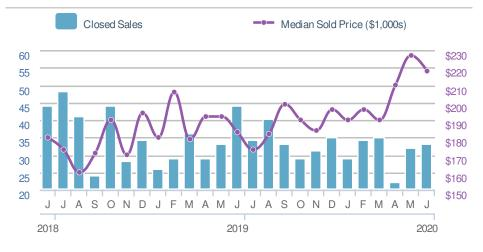
New Listings 43 **~**7.5% **-10.4%** from May 2020: from Jun 2019: 40 48 YTD 2019 2020 +/-228 248 -8.1% 5-year Jun average: 56



Email: donika@homesbydonika.com Work Phone: 770-919-8825 Mobile Phone: 404-519-5017 Web: www.homesbydonika.com

New Pendings			39
	8.3% May 2020: 36	from J	17.0% un 2019: 17
YTD	2020 193	2019 216	+/- -10.6%
5-year Jun average: 42			

Medi Sold	an Price	\$218,	000
+-4.2%		18.8%	
from May 2020:		from Jun 2019:	
\$227,450		\$183,550	
YTD	2020	2019	+/-
	\$197,400	\$189,700	4.1%
5-year Jun average: \$193,850			





Median Days to Co	36	
8	7 7 year Jun avera	36 Max 36 ge
May 2020 14	Jun 2019 8	YTD 17

Avg Sold t OLP Ratio	• 1()1.1%
98.8%	9.6% year Jun avera	101.1% Max 101.1% age
May 2020 99.3%	Jun 2019 98.9%	YTD 99.1%

Donika Parker Maximum One Greater Atl. REALTORS

Presented by

Copyright © 2024 MarketStats by ShowingTime. All Rights Reserved. Data Source: CoreLogic. Statistics calculated June 25, 2023.



Lawrenceville, GA - Condo/Coop

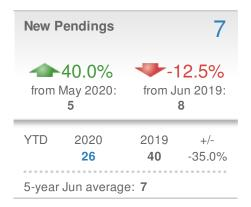




Presented by **Donika Parker**

Maximum One Greater Atl. REALTORS

Email: donika@homesbydonika.com Work Phone: 770-919-8825 Mobile Phone: 404-519-5017 Web: www.homesbydonika.com



Medi Sold	an Price	\$186,	750
11.5% from May 2020: \$167,450		4 39.4% from Jun 2019: \$133,950	
YTD	2020 \$182,500	2019 \$167,000	+/- 9.3%
5-year Jun average: \$163,650			











