All Home Types Single Family Townhouse Condo/Coop

Local Market Insight

Kennesaw, GA



Presented by **Donika Parker Maximum One Greater Atl. REALTORS** Email: donika@homesbydonika.com Work Phone: 770-919-8825 Mobile Phone: 404-519-5017 Web: www.homesbydonika.com

Kennesaw, GA

136 **New Listings ~~**83.8% ▶-2.2% from Dec 2018: from Jan 2018: 74 139 2018 YTD 2019 +/-136 139 -2.2% 5-year Jan average: 138



Presented by **Donika Parker**

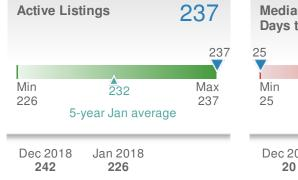
Maximum One Greater Atl. REALTORS

Email: donika@homesbydonika.com Work Phone: 770-919-8825 Mobile Phone: 404-519-5017 Web: www.homesbydonika.com

New F	Pendings		108
	33.3% Dec 2018: 81	from Ja	2.9% an 2018: 05
YTD	2019 108	2018 105	+/- 2.9%
5-year	Jan average	e: 107	

Medi Sold	an Price	\$243,	450
from	-1.1% Dec 2018: 246,250	43 from Jai \$235 ,	n 2018:
YTD	2019 \$243,450	2018 \$235,000	+/- 3.6%
5-year Jan average: \$239,225			





Median Days to C	Contract	25
25		
Min 25	30 5-year Jan average	Max 34
Dec 2018	Jan 2018	YTD

34

25

Avg Sold OLP Ratio	to (95.8%
95.8% Min 95.8%	96.5% -year Jan avera	Max 97.2% age
Dec 2018 96.3%	Jan 2018 97.2%	YTD 95.8%



Kennesaw, GA - Single Family

Presented by Donika Parker

Maximum One Greater Atl. REALTORS

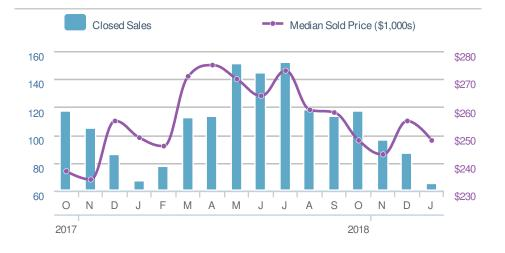
Email: donika@homesbydonika.com Work Phone: 770-919-8825 Mobile Phone: 404-519-5017 Web: www.homesbydonika.com

New Lis	stings		112	Cl	osed Sales
	2.3% ec 2018: 5		6.7% an 2018: 20		-25.3% rom Dec 2018 87
YTD	2019 112	2018 120	+/- -6.7%	ΥT	D 2019 65
5-year Ja	an average	e: 116		5-y	/ear Jan aver

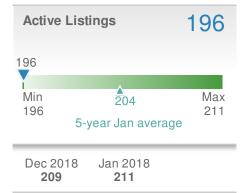
01030			60
	- 25.3% Dec 2018: 87	from Ja	3.0% an 2018: 3 7
YTD	2019 65	2018 67	+/- -3.0%
5-year Jan average: 66			



Medi Sold	an Price	\$248,9	900
from	-2.4% Dec 2018: 255,000	from Jan \$249,0	2018:
YTD	2019 \$248,900	2018 \$249,000	+/- -0.0%
5-yea	ır Jan averag	je: \$248,950	



CE



Median Days to	Contract	25
25		
Min 25	<u>∧</u> 33	Max 41
	5-year Jan average	
Dec 201	8 Jan 2018	YTD

41

25

27

Avg Sold OLP Ratio	to o	95.6%
95.6% Min 95.6%	96.3% j-year Jan avera	Max 97.1% age
Dec 2018 96.1%	Jan 2018 97.1%	YTD 95.6%



Kennesaw, GA - Townhouse

New Listings 23 **~~**283.3% **~~**53.3% from Dec 2018: from Jan 2018: 6 15 2018 YTD 2019 +/-23 53.3% 15 5-year Jan average: 19



8 New Pendings 8.5% n 2018: 9 YTD = 2010

 ▲ 11.1% from Dec 2018: 9
 YTD 2019 10
 2018 +/-13
 YTD 2019 2018 +/-13
 5-year Jan average: 12

\$213,500 Median Sold Price **~**5.7% from Dec 2018: from Jan 2018: \$202,000 \$155,000 YTD 2019 2018 +/-\$213,500 **\$155,000** 37.7% 5-year Jan average: \$184,250





Media Days te	n o Contract	24
		24
Min 17	21 5-year Jan average	Max 24

Dec 2018 Jan 2018 YTD 19 17 24



Presented by **Donika Parker**

Maximum One Greater Atl. REALTORS

10

Email: donika@homesbydonika.com Work Phone: 770-919-8825 Mobile Phone: 404-519-5017 Web: www.homesbydonika.com



5-year Jan average: 3

Kennesaw, GA - Condo/Coop

New Listings 1 -66.7% -75.0% from Dec 2018: from Jan 2018: 3 4 YTD 2019 2018 +/ 1 4 -75.0%

Closed Sales 1 →-50.0% from Dec 2018: 2 5 YTD 2019 2018 +/-1 5 -80.0% 5-year Jan average: 3

New Pendings 2 ▲ 100.0% ★ -66.7% from Dec 2018: 1 1 6

6

-66.7%

5-year Jan average: 4

2

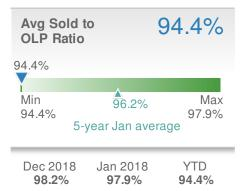






Median Days to Contract		123
		123
Min 12	68 5-year Jan ave	Max 123 erage
D 00		

Dec 2018	Jan 2018	YTD
10	12	123



Presented by **Donika Parker**

Maximum One Greater Atl. REALTORS

Email: donika@homesbydonika.com Work Phone: 770-919-8825 Mobile Phone: 404-519-5017 Web: www.homesbydonika.com

