All Home Types Single Family Townhouse Condo/Coop

# Local Market Insight

## Decatur, GA



Presented by **Donika Parker Maximum One Greater Atl. REALTORS** Email: donika@homesbydonika.com Work Phone: 770-919-8825 Mobile Phone: 404-519-5017 Web: www.homesbydonika.com

Decatur, GA

## Presented by **Donika Parker**

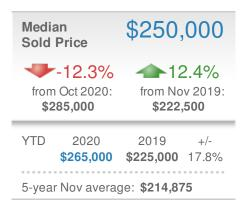
### Maximum One Greater Atl. REALTORS

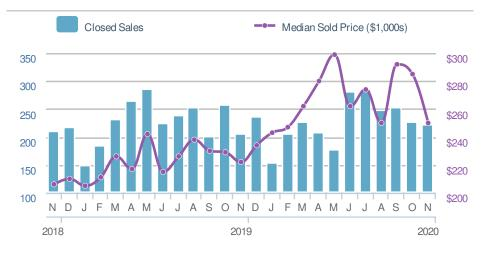
Email: donika@homesbydonika.com Work Phone: 770-919-8825 Mobile Phone: 404-519-5017 Web: www.homesbydonika.com

New Listings		209	
-34.9% from Oct 2020: 321		+-17.1% from Nov 2019: 252	
YTD 2020 2019 +/- 3,474 4,123 -15.7%			
5-year	Nov average	e: <b>244</b>	



New F	Pendings		215
from	7 <b>-6.1%</b> Oct 2020: <b>229</b>	from No. 19	ov 2019:
YTD	2020 <b>2,574</b>	2019 <b>2,557</b>	+/- 0.7%
5-year	Nov averag	e: <b>190</b>	







Median Days to Co	ontract	15
15		
Min 15 5-	22 year Nov avera	Max 30 age
Oct 2020	Nov 2019	YTD

30

20

14





Decatur, GA - Single Family

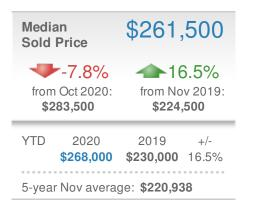
### Presented by Donika Parker

### Maximum One Greater Atl. REALTORS

Email: donika@homesbydonika.com Work Phone: 770-919-8825 Mobile Phone: 404-519-5017 Web: www.homesbydonika.com











Median Days to Co	ontract	14
14		
Min 14 5-	22 year Nov avera	Max 30 age
Oct 2020	Nov 2019	YTD

30

18

13





Decatur, GA - Townhouse

New L	istings.		29
-	-27.5% Oct 2020: 40		<b>).0%</b> ov 2019: <b>9</b>
YTD	2020 <b>464</b>	2019 <b>459</b>	+/- 1.1%
5-vear	Nov average	e: <b>26</b>	

Close	d Sales		20
	- <b>44.4%</b> Oct 2020: <b>36</b>		).0% ov 2019 0
YTD	2020 <b>325</b>	2019 <b>302</b>	+/- 7.6%
5-year	Nov averag	e: <b>23</b>	

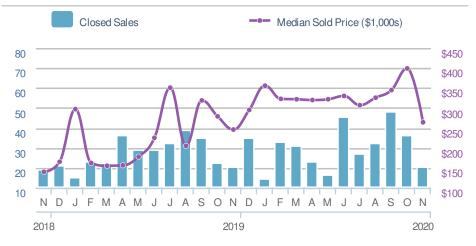
## Presented by **Donika Parker**

### Maximum One Greater Atl. REALTORS

Email: donika@homesbydonika.com Work Phone: 770-919-8825 Mobile Phone: 404-519-5017 Web: www.homesbydonika.com

New F	endings		31
	<b>19.2%</b> Oct 2020: <b>26</b>		<b>2.4%</b> ov 2019: <b>7</b>
YTD	2020 <b>338</b>	2019 <b>314</b>	+/- 7.6%
5-year	Nov averag	e: <b>19</b>	













Decatur, GA - Condo/Coop

#### **New Listings** 27 🖤-15.6% from Oct 2020: from Nov 2019: 32 26 2019 YTD 2020 +/-360 373 3.6% 5-year Nov average: 22

**~~**38.9% from Oct 2020: 18 16 YTD 2019 +/-2020 248 220



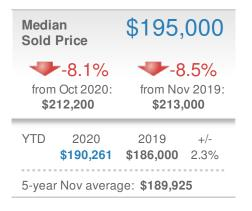
5-year Nov average: 19

### Presented by **Donika Parker**

## Maximum One Greater Atl. REALTORS

Email: donika@homesbydonika.com Work Phone: 770-919-8825 Mobile Phone: 404-519-5017 Web: www.homesbydonika.com

New Pendings			30
	<b>20.0%</b> Oct 2020: <b>25</b>	from N	<b>7.9%</b> ov 2019: <b>9</b>
YTD	2020 <b>258</b>	2019 <b>230</b>	+/- 12.2%
5-year	Nov averag	e: <b>19</b>	









28

27

48

98.5% Avg Sold to **OLP** Ratio 98.5% Max Min 96.8% 95.2% 98.5% 5-year Nov average Oct 2020 Nov 2019 YTD 95.1% 96.3% 94.9%

#### Copyright © 2024 MarketStats by ShowingTime. All Rights Reserved. Data Source: CoreLogic. Statistics calculated June 25, 2023.

