All Home Types Single Family Townhouse Condo/Coop

# Local Market Insight

# Alpharetta, GA



Presented by **Donika Parker Maximum One Greater Atl. REALTORS** Email: donika@homesbydonika.com Work Phone: 770-919-8825 Mobile Phone: 404-519-5017 Web: www.homesbydonika.com

Alpharetta, GA

#### 578 **New Listings ~~**29.9% from Feb 2019: from Mar 2018: 445 561 YTD 2019 2018 +/-1,307 1,404 7.4% 5-year Mar average: 570

	Closed Sales			287
60.3% from Feb 2019: 179		Feb 2019:	from M	<mark>3.0%</mark> ar 2018 <b>96</b>
	YTD	2019 <b>623</b>	2018 <b>628</b>	+/- -0.8%
	5-year Mar average: 2		e: <b>292</b>	

## Presented by **Donika Parker**

### Maximum One Greater Atl. REALTORS

Email: donika@homesbydonika.com Work Phone: 770-919-8825 Mobile Phone: 404-519-5017 Web: www.homesbydonika.com

New Pendings			333
29.6%		-9.0%	
from Feb 2019:		from Mar 2018:	
257		366	
YTD	2019	2018	+/-
	<b>827</b>	<b>849</b>	-2.6%
5-year Mar average: <b>350</b>			





Active	Listings	1,088
		1,088
Min 911	1,000 5-year Mar av	Max 1,088 rerage
Feb 20 980	19 Mar 2018 <b>911</b>	

Median Days to	Contract	22
		22
Min 18	20 5-year Mar average	Max 22
Feb 2019	9 Mar 2018	YTD

18

34

47

Avg Sold OLP Ratio		96.7%
96.7% Min 96.7%	97.1% -year Mar aver	Max 97.6% age
Feb 2019 <b>96.0%</b>	Mar 2018 <b>97.6%</b>	YTD 96.2%



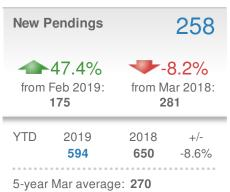
Alpharetta, GA - Single Family

## Presented by **Donika Parker**

#### Maximum One Greater Atl. REALTORS

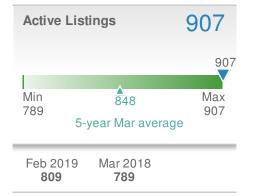
Email: donika@homesbydonika.com Work Phone: 770-919-8825 Mobile Phone: 404-519-5017 Web: www.homesbydonika.com

New Listings	47	Closed	Sales		198	I
4.3% from Feb 2019: 353	4.2% from Mar 20 455	from Fe	7 <b>0.7%</b> eb 2019: <b>16</b>	from M	<b>  3.5%</b>  ar 2018: <b>29</b>	
YTD 2019 <b>1,105</b>	2018 + <b>1,047</b> 5.5	YTD	2019 <b>422</b>	2018 <b>475</b>	+/- -11.2%	
5-year Mar averag	e: <b>465</b>	5-year N	/lar averag	e: <b>214</b>		Ę



Median Sold Price		\$480,000	
6.9%		<b>9.1%</b>	
from Feb 2019:		from Mar 2018:	
\$449,000		<b>\$440,000</b>	
YTD	2019	2018	+/-
	<b>\$456,000</b>	<b>\$441,500</b>	3.3%
5-year Mar average: <b>\$460,000</b>			





Median Days to Contract	29
Min 24 M 18 5-year Mar average	29 Max 29

Mar 20

18

Feb 2019

59

Max 29 average		i Min 96.1% 5-	9 5-year M	
18	YTD	Feb 2019	Mar	
	38	<b>95.7%</b>	<b>97</b>	

Avg Sold to OLP Ratio		96.1%	
96.1%	٨		
Min 96.1%	▲ 96.7%	Max 97,3%	
5-year Mar average			
Feb 2019 <b>95.7%</b>	Mar 2018 <b>97.3%</b>	YTD 95.7%	



Alpharetta, GA - Townhouse

# Presented by **Donika Parker**

#### Maximum One Greater Atl. REALTORS

Email: donika@homesbydonika.com Work Phone: 770-919-8825 Mobile Phone: 404-519-5017 Web: www.homesbydonika.com



New Pendings			61
	7 <b>-7.6%</b> Feb 2019: <b>66</b>	from M	<b>9.7%</b> ar 2018: <b>'6</b>
YTD	2019 <b>194</b>	2018 <b>164</b>	+/- 18.3%
5-year Mar average: <b>69</b>			





Active Listings		148
Min 112	▲ 130 5-year Mar averag	148 Max 148 e
Feb 20 135		

Median Days to	o Contract	22
Min	19	22 Max
16	5-year Mar average	22
Feb 20	19 Mar 2018 Y	'TD

16

30

Avg Sol OLP Ra		98.0%
98.0%		
Min 98.0%	98.3% 5-year Mar a	98.5%
Feb 201 <b>96.3%</b>	• • • • • • • •	• • • • •

1

40



Alpharetta, GA - Condo/Coop

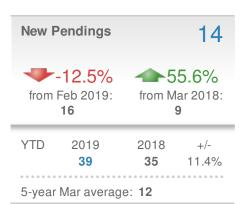
## Presented by **Donika Parker**

#### Maximum One Greater Atl. REALTORS

Email: donika@homesbydonika.com Work Phone: 770-919-8825 Mobile Phone: 404-519-5017 Web: www.homesbydonika.com

New L	istings.		11
	- <b>42.1%</b> Feb 2019: <b>19</b>	from N	<b>8.3%</b> Iar 2018: 1 <b>2</b>
YTD	2019 <b>53</b>	2018 <b>36</b>	+/- 47.2%
5-year Mar average: <b>12</b>			





Medi Sold	an Price	\$198,7	750
+-11.7%		<b>1.4%</b>	
from Feb 2019:		from Mar 2018:	
\$225,000		<b>\$196,000</b>	
YTD	2019	2018	+/-
	<b>\$219,000</b>	<b>\$173,750</b> 2	26.0%
5-year Mar average: <b>\$197,375</b>			





Mediar Days to	o Contract	10
		10
Min 7	9 5-year Mar average	Max 10
_		

Feb 2019	Mar 2018	YTD
16	7	13



