All Home Types Single Family Townhouse Condo/Coop

Local Market Insight

30360



Presented by **Donika Parker Maximum One Greater Atl. REALTORS** Email: donika@homesbydonika.com Work Phone: 770-919-8825 Mobile Phone: 404-519-5017 Web: www.homesbydonika.com

January 2019 30360

New Listings 16 **14.3% ~~**6.7% from Dec 2018: from Jan 2018: 14 15 2018 +/-YTD 2019 16 15 6.7% 5-year Jan average: 16



Presented by **Donika Parker**

Maximum One Greater Atl. REALTORS

Email: donika@homesbydonika.com Work Phone: 770-919-8825 Mobile Phone: 404-519-5017 Web: www.homesbydonika.com

New Pendings			12
	7- 7.7% Dec 2018: 1 3	from J	 4.3% an 2018: 4
YTD	2019 12	2018 14	+/- -14.3%
5-year Jan average: 13			







Media Days t		ontract	68
			68 V
Min 56	5-	62 year Jan avera	Max 68 ge
Dec 20)18	Jan 2018	YTD

56

68

13

Avg Sold OLP Ratio	to (95.5%
95.5% Min 95.5% 5	<mark>∳</mark> . 96.9% ∙year Jan avera	Max 98.2% age
Dec 2018 98.1%	Jan 2018 98.2%	YTD 95.5%



30360 - Single Family

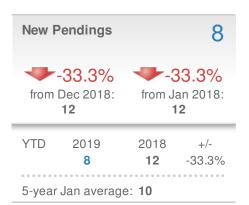
Presented by **Donika Parker**

Maximum One Greater Atl. REALTORS

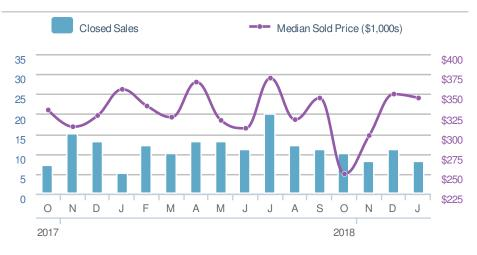
Email: donika@homesbydonika.com Work Phone: 770-919-8825 Mobile Phone: 404-519-5017 Web: www.homesbydonika.com

New L	istings		15
	50.0% Dec 2018: 10	from Ja	2 5.0% an 2018: 2
YTD	2019 15	2018 12	+/- 25.0%
5-year Jan average: 14			











Median Days to Contract	(
Min 67 I	77 Vax
56 5-year Jan average	77

Jan 2018

56

YTD

77

Avg Sold to OLP Ratio		93.0%
93.0% Min 93.0%	95.6% -year Jan aver	Max 98.2% age
Dec 2018 98.8%	Jan 2018 98.2%	YTD 93.0%

33 28 Max Min 67 33 56

Dec 2018

16

Data Source: CoreLogic. Statistics calculated June 26, 2023.



30360 - Townhouse

New Listings 1 -75.0% -66.7% from Dec 2018: from Jan 2018: 4 3 YTD 2019 2018 +/ 1 3 -66.7% 5-year Jan average: 2

Close	d Sales		3
-25.0% from Dec 2018: 4).0% an 2018:)
YTD 2019 3		2018 0	+/- 0.0%
5-year	Jan average	e: 2	

Presented by **Donika Parker**

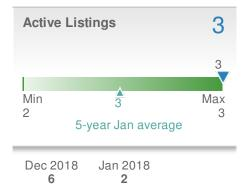
Maximum One Greater Atl. REALTORS

Email: donika@homesbydonika.com Work Phone: 770-919-8825 Mobile Phone: 404-519-5017 Web: www.homesbydonika.com

New Pendings			4
	300.0% Dec 2018: 1		00.0% an 2018: 2
YTD	2019 4	2018 2	+/- 100.0%
5-year	Jan averag	e: 3	

Medi Sold	an Price	\$428	,398
24.4% from Dec 2018: \$344,495		0.0% from Jan 2018: \$0	
YTD	2019 \$428,398	2018 \$0	+/- 0.0%
5-yea	r Jan averag	je: \$214,1	99





Media Days t	n to Contract	31
31		
1 Min 0	5-year Jan average	Max 31
5		

Dec 2018	Jan 2018	YTD
10	0	31

Avg Sold t OLP Ratio	• 1(02.2%
102.2%		_
5.0%		Max 102.2%
5-	year Jan aver	age
Dec 2018 96.1%	Jan 2018 0.0%	YTD 102.2%



30360 - Condo/Coop

New L	istings.		0
••••0.0%		••••0.0%	
from Dec 2018:		from Jan 2018:	
0		0	
YTD	2019	2018	+/-
	0	0	0.0%
5-year Jan average: 0			

Close	d Sales		0
•••0.0%		•••0.0%	
from Dec 2018:		from Jan 2018:	
0		0	
YTD	2019	2018	+/-
	0	0	0.0%
5-vear	Jan average	e: 0	

Presented by **Donika Parker**

Maximum One Greater Atl. REALTORS

Email: donika@homesbydonika.com Work Phone: 770-919-8825 Mobile Phone: 404-519-5017 Web: www.homesbydonika.com

New Pendings			
•••0.0%		•••0.0%	
from Dec 2018:		from Jan 2018:	
0		0	
YTD	2019	2018	+/-
	0	0	0.0%
5-year	Jan average	e: 0	

Median Sold Price			\$0
0.0% from Dec 2018: \$0		<pre> 0.0% from Jan 2018: \$0</pre>	
YTD	2019 \$0	2018 \$0	+/- 0.0%
5-year Jan average: \$0			





Median Days to Co	ntract	0	Avg So OLP R	
0			0.0%	
OMin 0		Max 0	0.0%	Evro
Dec 2018	Jan 2018	age VTD	Dec 20	5-ye

0.0%			
0.0%	5-	year Jan avera	Max 0.0% ge
Dec 20	18	Jan 2018	YTD

0.0%

0.0%

Dec 2018	Jan 2018	YTD
0	0	0

0.0%

0.0%