All Home Types Single Family Townhouse Condo/Coop

Local Market Insight

30339



Presented by **Donika Parker Maximum One Greater Atl. REALTORS** Email: donika@homesbydonika.com Work Phone: 770-919-8825 Mobile Phone: 404-519-5017 Web: www.homesbydonika.com

30339

New Listings 58 ➡-33.3% -26.1%from Nov 2019: from Oct 2020: 87 46 2019 YTD 2020 +/-833 757 10.0% 5-year Nov average: 47



45 17.9%

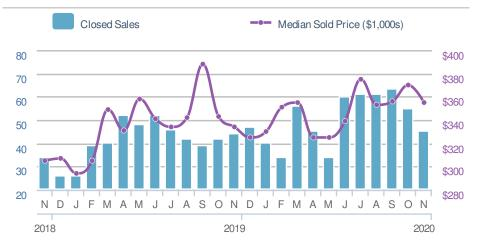
Donika Parker Maximum One Greater Atl. REALTORS Email: donika@homesbydonika.com

Presented by

Work Phone: 770-919-8825 Mobile Phone: 404-519-5017 Web: www.homesbydonika.com

| New F | Pendings | | 46 |
|--------|---------------------------|--------------------|------------------------------------|
| | -20.7% Oct 2020: 58 | from N | <mark>2.1%</mark> ov 2019: 7 |
| YTD | 2020 573 | 2019 496 | +/- 15.5% |
| 5-year | Nov average | e: 40 | |







| Median Days to C | ontract | 22 |
|---------------------|-----------------|-----------|
| 22 | | |
| Min 22 | 32 | Max 42 |
| 5. | -year Nov avera | age |
| Oct 2020 | Nov 2019 | YTD |

37

42

30





30339 - Single Family

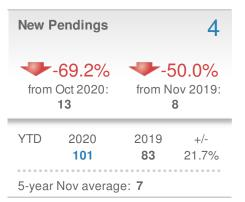
Presented by **Donika Parker**

Maximum One Greater Atl. REALTORS

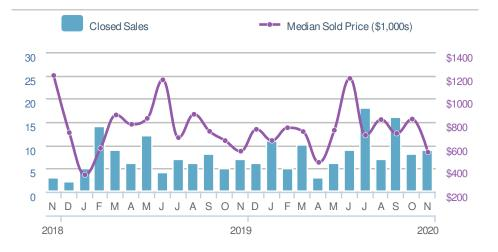
Email: donika@homesbydonika.com Work Phone: 770-919-8825 Mobile Phone: 404-519-5017 Web: www.homesbydonika.com

| New L | istings. | | 15 |
|--------|---------------------------|--------------------|--------------------------------------|
| | -34.8% Oct 2020: 23 | from N |)0.0% ov 2019: 3 |
| YTD | 2020 183 | 2019 160 | +/- 14.4% |
| 5-year | Nov averag | e: 11 | |





| Median Sold Price | | \$540,000 | |
|---------------------------------------|--------------------------|---------------------------------------|--|
| -34.5% from Oct 2020: \$825,000 | | +-1.8% from Nov 2019: \$549,900 | |
| YTD | 2020 \$696,500 | 2019 +/- \$775,000 -10.1% | |
| 5-yea | r Nov avera | ge: \$723,725 | |





| Median Days to | Contract | 21 |
|-------------------|-------------------------------|------------|
| 21 Min 7 | ∑ 51 5-year Nov average | Max 134 |

Nov 2019

41

Oct 2020

72

YTD

36

| Avg Sold OLP Ratio | to 🤇 | 95.3% |
|-----------------------|-----------------|-------|
| | 95 | .3% |
| Min | A | Max |
| 89.6% | 93.3% | 98.0% |
| 5- | ∙year Nov avera | age |
| Oct 2020 | Nov 2019 | YTD |
| 93.7% | 89.6% | 94.9% |



30339 - Townhouse

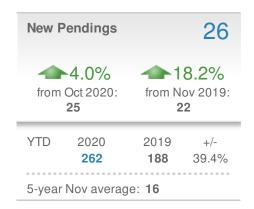
New Listings 22 ➡-29.0% **~~**29.4% from Nov 2019: from Oct 2020: 31 17 2019 YTD 2020 +/-343 291 17.9% 5-year Nov average: 15



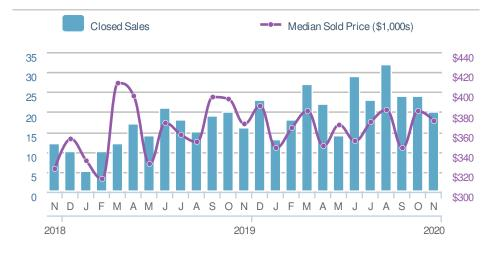
Presented by **Donika Parker**

Maximum One Greater Atl. REALTORS

Email: donika@homesbydonika.com Work Phone: 770-919-8825 Mobile Phone: 404-519-5017 Web: www.homesbydonika.com



| Median Sold Price | | \$371, | 222 |
|----------------------|------------------|---------------------|------|
| +-2.6% | | 0.7% | |
| from Oct 2020: | | from Nov 2019: | |
| \$381,000 | | \$368,638 | |
| YTD | 2020 | 2019 | +/- |
| | \$368,820 | \$366,000 | 0.8% |
| 5-yea | r Nov avera | ge: \$348,27 | '8 |





| Media Days t | | ontract | 26 |
|-----------------|----|----------------------|------------------|
| 26 | | | |
| Min 26 | 5- | 32 year Nov avera | Max 42 age |
| Oct 20 | 20 | Nov 2019 | YTD |

34

32

30





30339 - Condo/Coop

New Listings 21 ❤-36.4% **-19.2%** from Oct 2020: from Nov 2019: 33 26 2019 YTD 2020 +/-307 306 0.3% 5-year Nov average: 21



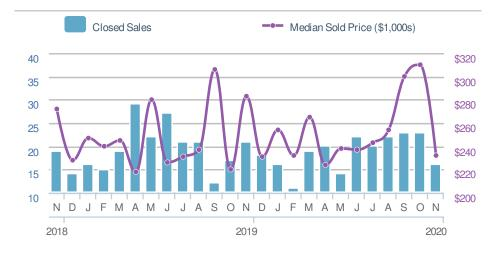
Maximum One Greater Atl. REALTORS Email: donika@homesbydonika.com Work Phone: 770-919-8825 Mobile Phone: 404-519-5017 Web: www.homesbydonika.com

Presented by

Donika Parker

| New F | Pendings | | 16 |
|--------|---------------------------|--------------------|-------------------------------------|
| | -20.0% Oct 2020: 20 | from N | 5.9% ov 2019: 7 |
| YTD | 2020 210 | 2019 225 | +/- -6.7% |
| 5-year | Nov average | e: 17 | |

| Median Sold Price | | \$232, | 850 |
|--------------------------------------|------------------|------------------|------|
| +-24.9% | | +-17.7% | |
| from Oct 2020: | | from Nov 2019: | |
| \$310,000 | | \$283,000 | |
| YTD | 2020 | 2019 | +/- |
| | \$248,750 | \$245,000 | 1.5% |
| 5-year Nov average: \$260,463 | | | |





| Median Days to | Contract | 24 |
|-------------------|-------------------------------|-----------|
| 24 Min 22 | ▲ 29 5-year Nov average | Max 42 |

| Oct 2020 | Nov 2019 | YTD |
|-----------|-----------|-----|
| 43 | 22 | 28 |



