All Home Types Single Family Townhouse Condo/Coop

Local Market Insight

30328



Presented by **Donika Parker Maximum One Greater Atl. REALTORS** Email: donika@homesbydonika.com Work Phone: 770-919-8825 Mobile Phone: 404-519-5017 Web: www.homesbydonika.com

30328

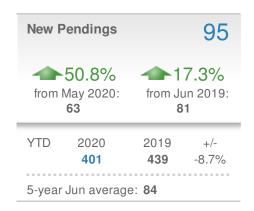




Presented by Donika Parker

Maximum One Greater Atl. REALTORS

Email: donika@homesbydonika.com Work Phone: 770-919-8825 Mobile Phone: 404-519-5017 Web: www.homesbydonika.com



| Median Sold Price | | \$412, | 500 |
|----------------------|--------------|-----------------------|-----|
| +-0.6% | | 5.4% | |
| from May 2020: | | from Jun 2019: | |
| \$415,000 | | \$391,525 | |
| YTD 2020 | | 2019 +/- | |
| \$411,250 | | \$410,000 0.3% | |
| 5-yea | r Jun averag | ge: \$415,67 | 5 |





| Median Days to Contract | | 30 | |
|----------------------------|-----|----------------------|-----------------|
| | | | 30 |
| Min 17 | | 22 year Jun avera | Max 30 ge |
| May 20 | 020 | Jun 2019 | YTD |

18

32

32





30328 - Single Family

New Listings 53 **-3.6%** from May 2020: from Jun 2019: 40 55 YTD 2019 2020 +/-287 412 -30.3% 5-year Jun average: 56



Presented by Donika Parker Maximum One Greater Atl. REALTORS

Email: donika@homesbydonika.com Work Phone: 770-919-8825 Mobile Phone: 404-519-5017 Web: www.homesbydonika.com

| New F | New Pendings | | 44 |
|--------|--|--------------------|-------------------------|
| | 69.2% May 2020: 26 | from J | 25.7% un 2019: 35 |
| YTD | 2020 177 | 2019 212 | +/- -16.5% |
| 5-year | Jun average | e: 36 | |

| Median Sold Price | | \$535,000 | |
|----------------------|------------------|---------------------|-------|
| -1.8% | | +-13.0% | |
| from May 2020: | | from Jun 2019: | |
| \$545,000 | | \$615,000 | |
| YTD | 2020 | 2019 | +/- |
| | \$542,000 | \$554,500 | -2.3% |
| 5-yea | ır Jun averaç | ge: \$593,66 | 7 |





| Mediar Days to | - | ontract | 35 |
|---------------------|----|-----------------------|----------------------|
| Min 20 | 5- | 28 year Jun averag | 35 Max 35 e |
| May 20 13 | 20 | Jun 2019 20 | YTD 27 |





30328 - Townhouse

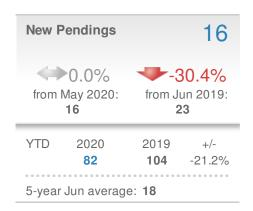
New Listings 17 ❤-22.7% **-41.4%** from May 2020: from Jun 2019: 22 29 2019 YTD 2020 +/-186 117 -37.1% 5-year Jun average: 21



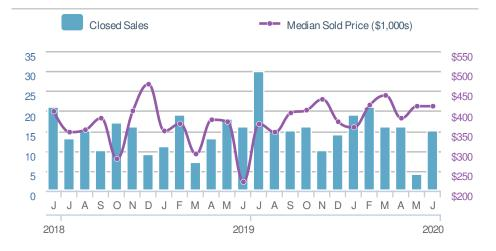
Presented by **Donika Parker**

Maximum One Greater Atl. REALTORS

Email: donika@homesbydonika.com Work Phone: 770-919-8825 Mobile Phone: 404-519-5017 Web: www.homesbydonika.com



| Median Sold Price | | \$412,500 | |
|--|--------------------------|--|--|
| •••0.0% from May 2020: \$412,500 | | ************************************* | |
| YTD | 2020 \$415,000 | 2019 +/- \$360,000 15.3% | |
| 5-yea | r Jun averag | je: \$344,667 | |





| Media Days t | | ontract | 33 |
|-----------------|-----|-----------------------|-----------------|
| | | | 33 |
| Min 15 | 5-: | 24 year Jun avera | Max 33 ge |
| May 20 65 |)20 | Jun 2019 23 | YTD 37 |



Data Source: CoreLogic. Statistics calculated June 25, 2023.



30328 - Condo/Coop

New Listings 49 **~~**75.0% **~~**28.9% from May 2020: from Jun 2019: 28 38 YTD 2019 2020 +/-209 16.8% 179 5-year Jun average: 39



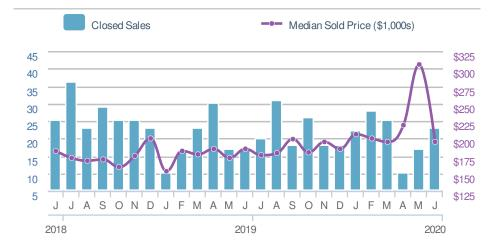
Presented by Donika Parker

Maximum One Greater Atl. REALTORS

Email: donika@homesbydonika.com Work Phone: 770-919-8825 Mobile Phone: 404-519-5017 Web: www.homesbydonika.com

| New Pendings | | | 35 |
|---------------------------------|-------------|--------------------|--------------------------------------|
| ← 66.7% from May 2020: 21 | | from J | 2.2% un 2019: :3 |
| YTD 2020 142 | | 2019 123 | +/- 15.4% |
| 5-year | Jun average | e: 31 | |

| Median Sold Price | | \$195,000 | |
|---------------------------------|--------------|---|--------------|
| -36.3% from May 2020: \$306,000 | | 5.4% from Jun 2019: \$185,000 | |
| YTD 2020 \$205,000 | | 2019 \$180,000 | +/- 13.9% |
| 5-yea | r Jun averag | je: \$187,33 | 3 |





| Median Days to | Contract | 28 |
|-------------------|--------------------|-----------|
| | | 28 |
| Min 12 | 18 | Max 28 |
| | 5-year Jun average | Э |
| May 202 | 20 Jun 2019 | YTD |

13

30

41

| Avg Sold OLP Ratio | to C | 95.9% |
|--------------------------|--------------------------|--------------------|
| 95.9% Min 95.9% | 97.9% ∙year Jun avera | Max 99.7% ge |
| May 2020 94.2% | Jun 2019 98.2% | YTD 96.0% |

