All Home Types Single Family Townhouse Condo/Coop

## Local Market Insight

## 30319



Presented by **Donika Parker Maximum One Greater Atl. REALTORS** Email: donika@homesbydonika.com Work Phone: 770-919-8825 Mobile Phone: 404-519-5017 Web: www.homesbydonika.com

30319

#### **New Listings** 96 **-27.8% 12.9%** from Nov 2018: from Oct 2019: 133 85 2018 YTD 2019 +/-1,528 1,361 12.3% 5-year Nov average: 88

Closed Sales			69
-	7- <b>4.2%</b> Oct 2019: <b>72</b>	from No.	ov 2018:
YTD	2019 <b>827</b>	2018 <b>792</b>	+/- 4.4%
5-year Nov average: <b>61</b>			

## Presented by **Donika Parker**

#### Maximum One Greater Atl. REALTORS

Email: donika@homesbydonika.com Work Phone: 770-919-8825 Mobile Phone: 404-519-5017 Web: www.homesbydonika.com

New F	Pendings		54
	-28.0% Oct 2019: 75	from No.	ov 2018:
YTD	2019 <b>854</b>	2018 <b>802</b>	+/- 6.5%
5-year Nov average: <b>49</b>			









Nov 2018

15

Oct 2019

24

YTD

26





30319 - Single Family

## Presented by **Donika Parker**

#### Maximum One Greater Atl. REALTORS

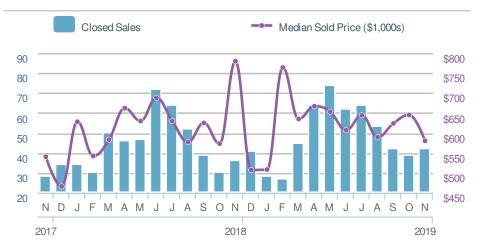
Email: donika@homesbydonika.com Work Phone: 770-919-8825 Mobile Phone: 404-519-5017 Web: www.homesbydonika.com

New Listings			48	Closed
	- <b>41.5%</b> Oct 2019: <b>82</b>	from N	<b>7.7%</b> ov 2018: <b>2</b>	from (
YTD	2019 <b>956</b>	2018 <b>927</b>	+/- 3.1%	YTD
5-year Nov average: <b>51</b>				5-year l



New Pendings			35
	- <b>23.9%</b> Oct 2019: <b>46</b>	1 from No 3	ov 2018:
YTD	2019 <b>551</b>	2018 <b>507</b>	+/- 8.7%
5-year Nov average: <b>32</b>			





Active Listings		155
155		_
Min 155	172 5-year Nov average	Max 194
Oct 20 172		

21 Min 26 M	
20	
5-year Nov average	lax 38

Nov 2018 <b>18</b>	YTD 23





30319 - Townhouse

#### **New Listings** 32 ❤-3.0% **166.7%** from Oct 2019: from Nov 2018: 33 12 2018 YTD 2019 +/-339 209 62.2% 5-year Nov average: 19



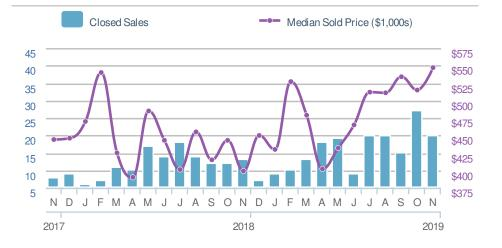
### Presented by **Donika Parker**

#### Maximum One Greater Atl. REALTORS

Email: donika@homesbydonika.com Work Phone: 770-919-8825 Mobile Phone: 404-519-5017 Web: www.homesbydonika.com

New F	Pendings		10
	- <b>47.4%</b> Oct 2019: <b>19</b>	from N	5 <b>0.0%</b> ov 2018: <b>4</b>
YTD	2019 <b>190</b>	2018 <b>136</b>	+/- 39.7%
5-year	Nov averag	e: 7	

Median Sold Price		\$547,	950
6.4% from Oct 2019: \$515,000		from No \$399,	v 2018:
YTD	2019 <b>\$488,500</b>	2018 <b>\$436,250</b>	+/- 12.0%
5-year Nov average: <b>\$463,733</b>			





Media Days t		ontract	16
16			
Min 16	5-	23 year Nov avera	Max 32 age
Oct 20	19	Nov 2018 <b>32</b>	YTD 32





30319 - Condo/Coop

#### **New Listings** 16 🕊-11.1% ►-23.8% from Oct 2019: from Nov 2018: 18 21 2018 YTD 2019 +/-233 225 3.6% 5-year Nov average: 18



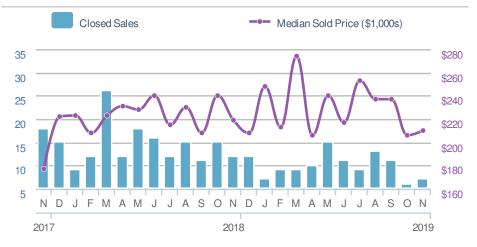
## Presented by **Donika Parker**

#### Maximum One Greater Atl. REALTORS

Email: donika@homesbydonika.com Work Phone: 770-919-8825 Mobile Phone: 404-519-5017 Web: www.homesbydonika.com

New F	Pendings		9
	- <b>10.0%</b> Oct 2019: <b>10</b>	from N	<b>8.2%</b> ov 2018:   <b>1</b>
YTD	2019 <b>113</b>	2018 <b>159</b>	+/- -28.9%
5-year	Nov averag	e: <b>10</b>	







54 Min 33 Max 12 5-year Nov average	Median Days to	Contract	54
12 54		٨	54

Oct 2019	Nov 2018	YTD
64	12	31



